Walking & cycling: the economic benefits



What is this pack?

This pack outlines the economic benefits of encouraging more walking and cycling in cities. It sets out the strongest evidence from London and elsewhere, grouped into six major topic areas.

It is aimed at policy makers, local communities, officers in local and national government, business networks and everyone else who is interested in how investment in walking and cycling can create more prosperous cities.

This pack has been produced by Transport for London (TfL) as part of an ongoing collaboration with partners across London, and has been published as part of TfL's <u>online hub</u> for the economic benefits of walking and cycling. We are particularly grateful to representatives from the Department for Transport, the University of Westminster, GlaxoSmithKline, the London Boroughs of Enfield, Hackney and Southwark, the Bicycle Association, Sustrans, the London Cycling Campaign, Cycling UK and Living Streets for their support in developing this evidence base.

OVERVIEW

Investment in walking and cycling helps encourage more Londoners to travel in a greener and healthier way. It also brings significant benefits for the economy:

Boosting the high street and local town centres: walking and cycling improvements can increase retail spend by up to 30%.

Keeping the city moving for business:

New cycle lanes in London have helped some streets carry up to 5% more people at the busiest times.

Reducing absences and increasing productivity: People who are physically active take 27% fewer sick days each year than their colleagues.

Wider Economic
Benefits: Investing in
walking and cycling can
prevent billions of pounds
worth of health and
environmental damage.

Attracting employees and businesses: Businesses see walking and cycling as key to attracting and retaining the staff the need to thrive

Helping everyone share the benefits:

Active travel is accessible and inclusive. Making it easier to walk and cycle means that more Londoners can enjoy the benefits

Walking & cycling is good for the high street

People walking and cycling visit high streets more frequently and spend more money there compared to people in cars

High streets that are nice places to walk, cycle and spend time in attract more shops, making the high street more economically viable and vibrant

HIGHER SPENDS

High street walking, cycling and public realm improvements can

increase retail sales

by 30% to 30%

Source: Lawlor, 2013

the retail spend per square metre than the same area of car parking

Source: Raje and Saffrey, 2016

People
who walk
and cycle
take more
trips to
the high
street over
the course
of a month

Source: TfL 2014

Average number of visits to local town centre each month, by mode



16 visits



12 visits



8 visits

Over a month, people who walk to the high street spend up to

40% more



than people who drive to the high street

Source: TfL, 2013

Walking and cycling helps create

thriving high streets



As well as more customers, this brings benefits to the local community



Making it easy to walk and cycle to high streets means that more Londoners can enjoy these opportunities

SOCIAL VALUE

45%

of visitors to London high streets visit for

social and community

reasons



Source: Hall et al. 2017



Improving London high streets for walking and cycling led to a

216%

increase in people stopping, sitting or socialising

Source: Carmona et al. 2018

THRIVING HIGH STREETS

Retail vacancy was 17% lower

after high street and town centre improvements...



...and retail rental values

rose **7.5%**

Source: Carmona et al, 2018

Businesses may overestimate their customers' car use

Businesses on Lea Bridge Road think their customers

travel to the area:

However, visitors said they travelled:

63%



walk 49% **本本** 本本本本64%

public transport





public transport **54%**

cycle





cycle **12%**

Source: London Borough of Waltham Forest

What do BIDs say?

9in10

say walking and cycling creates vibrant areas

83%

say it attracts more customers

Source: Aldred & Sharkey, 2017











GLOBAL EVIDENCE

A study of businesses in **Portland** found people walking and cycling spent more in a month than drivers.

Source: Clifton et al., 2012

Streets with dedicated cycle lanes in **New York** saw a larger rise in retail sales compared to the surrounding area.

Source: New York DOT, 2014

Businesses on two **Dublin** shopping streets overestimated how many customers travel by car and underestimated how many cycle.

Source: O'Connor et al., 2011



People who walk and cycle in **San Francisco** visit shops more often and spend more in a month than drivers.

Source: Bent and Singa, 2009

In **Los Angeles** sales tax revenue rose by two thirds after cycle lanes were built – 14% higher than unimproved areas.

Source: McCormick, 2012

For every square metre of parking space in **Bern**, customers who cycled generated 7,500 EUR compared to 6,625 EUR from car drivers.

Source: Fahrradportal (online)

People who cycle to shops and supermarkets in **Copenhagen** spend more each year than people who drive. Two thirds of shopping trips and half the total revenue comes from customers on foot and cycle.

Source: Copenhagen Bicycle

Account, 2012

Walking & cycling boosts productivity

People who walk and cycle regularly have been shown to take less sick days, be more productive at work and enjoy their job more

Encouraging more people to walk and cycle more can help give London's economy a big productivity boost

REDUCED ABSENTEEISM

Employees who are physically active take



Source: National Institute for Health and Care Excellence, 2012

Employees who cycle regularly take

Source: Hendriksen, et al. 2010



fewer sick days each year than those who don't...

... this is worth

£128m

every year to the national economy

Source: Grous, 2011

INCREASED PRODUCTIVITY



54% of people who cycle to work feel happy a energised

during their commute - more than any other mode

Source: CycleScheme, 2015

Source: The Prince's Responsible Business Network, 2011

People who walk to work report



and wellbeing – which in turn leads to increased employee retention and reduced costs to businesses.

Businesses see real value in walking & cycling

People want to live and work in areas that offer a high quality of life. For many, this means places where they can walk and cycle

Creating great places for walking and cycling strengthens London's talent pool and give businesses a competitive advantage

More and more businesses around the capital are voicing their support for walking and cycling


ATTRACTING AND RETAINING STAFF

Our network of offices will be knitted together by Cycle Superhighways. We look forward to using the protected routes to help us attract and retain the people we need to thrive

Michael van der Bel, former CEO of Microsoft UK

Source: Cycling Works, 2014

By 2025 3 in 4 workers will be millennials



Millennials are more focussed on the environment and use cars less

73% of London BIDs say walking and cycling are important for attracting and retaining staff

Source: Aldred & Sharkey, 2017

Source: Deloitte, 2014

BUSINESS BENEFITS

85%



think that cycling is important

Business Improvement
Districts agree that active
travel is important for
their business
performance

95% **

think that walking is important

Why do BIDs think walking and cycling is important for business?







Attracting more customers

Creating vibrant areas

Attracting and retaining staff

Businesses are prioritising offices with high-quality cycling facilities Source: British Council of Offices, 2017

Source: Aldred & Sharkey, 2017

BUSINESS SUPPORT

Cycling is a fundamental part of the future city and has been a critical factor in Google's decision to invest in King's Cross and London. Cycling has an important role to play in attracting and retaining talent

Dan Cobley, former CEO of Google UK

Businesses in London Bridge are keen to make it a safe and attractive place to walk and cycle. With continued growth in the area, creating a street environment that makes cycling convenient, safe and attractive is more pressing than ever

BUSINESS SUPPORT

Dorling Kindersley Microsoft Financial Times Orange Royal Opera House RBS Crown Estate Unilever Brompton Bicycle Ipsos MOP In 2014 over Ubuntu China Daily Land Securities Franco-British Council King's College Hospital NHS Trust Worked Burlin Land Securities Franco-British Council King's College Hospital NHS Trust Worked Burlin Land Securities Franco-British Council King's College Hospital NHS Trust Worked Burlin Land Securities Franco-British Council King's College Hospital NHS Trust Worked Burlin Land Securities Franco-British Council King's College Hospital NHS Trust Burlin Land Securities Franco-British Council King's College Hospital NHS Trust Burlin Land Securities Franco-British Council King's College Hospital NHS Trust Ferguson Snell Herbert Smith Freehills Burlin Land Land Council Medicine Support Plants Research WHEB Private Equity Friends of the Earth Land London School of Hygiene & Tropical Medicine Shakespeare's Global Recruitment Millnet ActionAid Evening Standard Athlete Lab London School of Hygiene & Tropical Medicine Shakespeare's Globa MediaCom Coca-Cola Factory Settings Knight Frank Hovis Experience Summit Events Imperial College Healthcare NHS Trust Allen & Overy Young Vic Sofa.com Price & Myers Sustrans British Military Fitness Action on Smoking and Health Pearson Lloyd Deloitte NLA Momentum Head London City of London Police Elfrida Rathbone Camden Energy Saving Trust Farm Africa University of Westminster London's Air Ambulance Bail for Immigration Detainees We Are 336 Penguin Random House Dot Dot NCVO Cannon & Cannon Fine Foods Progressive Media Maxus Students' Union University of the Arts Keep Britain Tidy Association of Anaesthetists Institute of Physics CIWEM Sense International Pollard Thomas Edwards Friday Forster Communications Queen Mary University of London Forum for the Future UBM Prince's Foundation for Building Community

The proposed north-east and east-west routes will help us attract and retain the employees our business needs to thrive. They will also make London a more attractive city in which to build and run our business

John Ridding, CEO of Financial Times

Walking & cycling keeps London moving

Congestion costs London's economy £9.5bn each year, and the challenge will grow as the city's population grows and travel increases

Walking and cycling, along with public transport, are the most efficient uses of limited road space. By encouraging walking and cycling we can move more people on our streets. This keeps the city moving for everyone

KEEPING STREETS MOVING

London is growing by...

Today the population is

6 new residents
every hour



8,800,000

and by 2030, it will be

That's a car load every 40 minutes



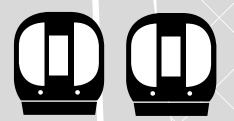
10,000,000

2 Buses every day



or

Tube trains every week



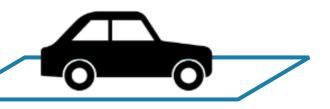
Congestion costs London's economy



Source: INRIX, 2017

KEEPING STREETS MOVING

One car takes up the same space as...





5 people cycling



or

20 people walking

or

12 cycle parking spaces



1.56 people

The average car in London carries:

KEEPING STREETS MOVING

Segregated cycle lanes on Blackfriars Bridge help the street move

5% more people

in the am peak than before

Businesses using cycle freight save between

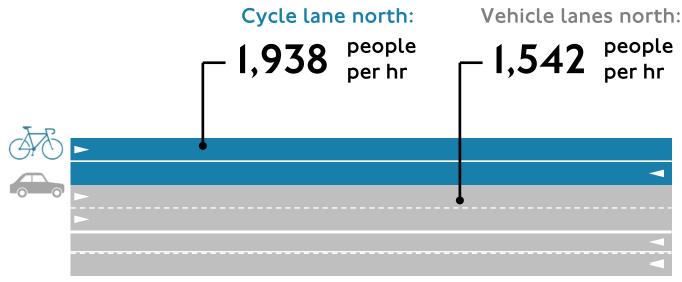
39 and 64%

on delivery costs

Source: Raje and Saffrey, 2016



Source: TfL analysis



BLACKFRIARS BRIDGE, AM PEAK 08:00 - 09:00

Walking & cycling helps the wider economy

Walking and cycling already make an important contribution to Britain's economy, and encouraging more people to walk and cycle will provide a further boost

Investment in walking and cycling is a costeffective way to unlock these benefits, including significant savings to the NHS

VALUE FOR THE ECONOMY

13:1

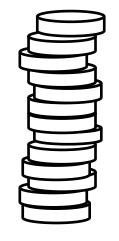
is the average 'Benefit Cost Ratio' for walking and cycling projects

this means for every

spent
on
walking
and
cycling,

of benefits are returned to the

economy



Based on the BCRs (Benefit Cost Ratios) reported ... one can confidently conclude that sustainable travel and cycling and walking in particular regularly offer

high and very high value for money





£5.4bn



each year to the UK economy

...more than





the contribution of the UK steel industry

Source: Newson and Sloman, 2018

SUPPORTING THE NHS

If every Londoner walked or cycled for 20 minutes each day, this would save the NHS

£1.7bn

in treatment costs over 25 years



If as a nation we keep piling on the pounds around the waistline, we'll be piling on the pounds in terms of future taxes needed just to keep the NHS afloat.

I don't think it's any exaggeration to say that the health of millions of our fellow citizens, the sustainability of the NHS, and the economic prosperity of Britain now depends on a radical upgrade in prevention and public health.



Source: Department of Health, 2011

SUPPORTING NEW DEVELOPMENT



As the Cycle Hire scheme has expanded outside of central London and into areas that are a lengthy walk from the Tube, we have seen a dramatic increase in tenant enquiries for those areas

Marc von Grundherr, Director, Benham & Reeves Residential Lettings

Source: Steer, 2017



The fact that buyers expect cycle storage in new developments affects saleability and desirability of the property ... if we did not provide cycle parking, desirability of the properties would be negatively affected

Linden Homes

Source: Steer, 2017

Everyone shares the benefits

Everyone should be able to benefit from London's economic success

Walking and cycling are inclusive ways to travel that can help people access employment and opportunities easily and cheaply

The economic benefits of walking and cycling are not constrained to central London: businesses in all parts of the Capital can benefit from making it easier to walk and cycle

ACCESSIBILITY AND AFFORDABILIT

The economic benefits of walking and cycling can be enjoyed by everyone in London



of Londoners Say they can cycle, including...

older people (aged 65+)

76% of disabled people

Source: TfL customer research, 2017

Active travel is more affordable Average cost of travel each year:





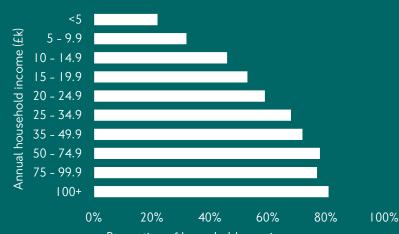




£7,300

Yearly cost of running a car in London

Car ownership in London increases with household income



Proportion of households owning one or more cars

Source: London Travel Demand Survey, 2013/14

SUPPORTING BUSINESSES ACROSS LONDON

The economic benefits of walking and cycling can be enjoyed everywhere in London



Over

99%

of London employers are small and medium-sized enterprises

SMEs provide

1/2 London's jobs



SUMMARY

The evidence in the pack shows that investment in walking and cycling has the potential to bring significant benefits across a number of facets of the economy.

In London, TfL and boroughs are working to make walking and cycling easier for everyone by investing in initiatives to address the barriers to walking and cycling, including improved streets and community grants. The evidence in this pack can be used to support this investment by:

- Making the case for overall investment in walking and cycling to decision makers:
- Informing the strategic narrative for walking and cycling business cases;
- Supporting consultation and engagement around specific schemes and projects.

The pack can be used in its entirety, or specific content can be extracted to contribute to presentations or other documents. A full reference list is provided, and further information can be found on the economic benefits of walking and cycling <u>online hub</u>.

We would like to keep the pack regularly updated with the latest research, evidence and case studies on the economic impacts of walking and cycling.

REFERENCES

Aldred M & Sharkey R (2018) Healthy Streets: a business view. University of Westminster for Transport for London. Link

Bent E & Singa K (2009) Modal Choices and Spending Patterns of Travelers to Downtown San

Francisco. Transportation Research Record: Journal of the Transportation Research Board, Vol 2115, Issue 1.

British Council of Offices (2017) The Market Cycles: The rise of cycling and its impact on office specification and investment. <u>link</u>

Carmona M, Gabrieli T, Hickman R, Laopoulou T & Livingstone N (2018) Street appeal. UCL for Transport for London. link

Chatterjee K (2017) Commuting and wellbeing. University of the West of England. <u>link</u>

City of Copenhagen (2012) Copenhagen City of Cyclists Bicycle Account 2012. <u>link</u>

Clifton K, Currans K, Muhs C, Ritter C, Morrisey S and Roughton C (2012) Consumer behaviour and travel choices: A focus on cyclists and pedestrians. Submitted for presentation and publication to the 92nd Annual Meeting of the Transportation Research Board, January 2013, Washington, D.C

CycleScheme (2015) 'Work hangover' survey with 25,000 UK respondents

Cycling Works (2014) link

Deloitte (2014) Deloitte Millennial Survey 2014. <u>link</u>

Department of Health (2011) Start active, stay active: a report on physical activity from the four home countries' Chief Medial Officers

Department for Transport (2015) Investing in cycling and walking – The economic case for action. <u>link</u>

Grous A (2011) The British cycling economy. London School of Economics for Sky and British Cycling. link

Greater London Authority (2016) Economic evidence base for London 2016. link

Hall S, King J, Sajjad F, Morris C, Mehra R, Lewis H, Martin H, Meyer M, Seguin P and Worrell M (2017) High streets for all. We Made That and LSE Cities for Greater London Authority.

Hendrikson I, Simons M, Garre F and Hildebrant V (2010) The association between commuter cycling and sickness absence. Prev Med. 2010

Aug;51(2):132-5. doi: 10.1016/j.ypmed.2010.05.007

INRIX (2018) INRIX 2017 Global Traffic Scorecard. link

Lawlor, E (2013) The pedestrian pound. Just Economics for Living Streets. Link

London Borough of Waltham Forest (2015). Mini-Holland perception surveys. Link

McCormick C (2012). York Blvd: The economics of a road diet. UCLA for Los Angeles County Bicycle Coalition. Link

New York Department of Transport (2014). The economic benefits of sustainable streets. Link

Newsom C & Sloman L (2018) The value of the Cycling Sector to the British Economy: A Scoping Study. Transport for Quality of Life for the Bicycle Association. Link

National Institute for Health and Care Excellence (2012). Physical activity: Local government briefing.

O'Connor D, Nix J, Bradshaw S and Shiel E (2011) Report on shopper travel behaviour in Dublin City Centre. Dublin Institute of Technology. link

Rajé F & Saffrey A (2016) The value of cycling. University of Birmingham and Phil Jones Associates for Department for Transport. <u>link</u>

Steer (2017) Cycling and the housing market study. Steer for Transport for London. <u>link</u>

The Prince's Responsible Business Network (2011). GlaxoSmithKline – Sustainable travel and new ways of working. Link

Transport for London (2013) Town Centres 2013. link

Transport for London (2016): Town Centres 2014/2015. link